Larry Peterson, Princeton Soner Sevinc, Princeton Jay Lepreau, Utah Robert Ricci, Utah John Wroclawski, USC/ISI Ted Faber, USC/ISI Stephen Schwab, Sparta Scott Baker, Arizona

Draft Version 1.01

August 8, 2008

This work is supported in part by NSF grants CNS-0540815 and CNS-0631422.

Table of Contents

1	Introduction	3
2	Principals	3
3	Abstractions	4
	3.1 Components	4
	3.2 Slices	
4	Names & Identifiers	6
	4.1 Registries	7
5	Data Types	
	5.1 RSpec	
	5.2 Registry Record	
	5.3 Ticket	
	5.4 Credentials	
6	Interfaces	11
	6.1 Registry Interface	11
	6.2 Slice Interface	
	6.2.1 Instantiating a Slice	13
	6.2.2 Provisioning a Slice	13
	6.2.3 Controlling a Slice	14
	6.2.4 Slice Information	15
	6.3 Component Management Interface	15
7	Authorization and Access Control	16
8	PlanetLab Implementation	17
	8.1 Engineering Decisions	17
	8.2 Usage Scenarios	18
	8.2.1 Vanilla PlanetLab	19
	8.2.2 Alternative Slice Manager	20
	8.2.3 Common Registry	20
	8.2.4 Multiple Aggregates	21
	8.2.5 Full Federation	22

1 Introduction

This document defines the minimal set of interfaces and data types that permit a federation of slice-based network substrates to interoperate. The specification is designed to support federation among facilities like PlanetLab, VINI, and GENI – and assumes the reader is familiar with those systems – but is intended to support a much broader range of designs than those systems embody.

Although this effort grew out the GENI Initiative, it does not currently have any official standing with GENI. Lacking any such sponsorship – and hoping to foster much broader acceptance – we refer to the architecture defined in this document as the *Slice-based Facility Architecture* (SFA).

This version of the document has been revised to reflect the current prototype implementation of the SFA in PlanetLab. We also use this document to record design decisions from this, and other, prototyping efforts.

2 Principals

The SFA recognizes four key actors:

- *Owners* of parts of the network substrate, who are therefore responsible for the externally visible behavior of their equipment, and who establish the high-level policies for how their portion of the substrate is utilized.
- *Operators* of parts of the network substrate, often working for owners, whose job it is to keep the platform running, provide a service to researchers, and prevent malicious or otherwise damaging activity exploiting the platform.
- *Researchers* (and *developers*) employing the network substrate, for running experiments, deploying experimental services, measuring aspects of the platform, and so on.
- *Principle Investigators (PI)* representing research organizations, that take responsibility for individual researchers at their site.

The SFA must mediate the following activities:

- Allow owners to declare resource allocation and usage policies for substrate facilities under their control, and to provide mechanisms for enforcing those policies. The assumption is that there will be multiple owners and it will be a *federation* of these facilities that will form the entirety of the network.
- Allow operators to manage the network substrate, which includes installing new physical plant and retiring old or faulty plant, installing and updating system software, and monitoring the network for performance, functionality, and security. Management is likely to be decentralized: there will be more than one organization administering disjoint collections of sites.
- Allow researchers to create and populate slices, allocate resources to them, and run experiment-specific software in them. Some of this functionality, such as convenient installation of software, including libraries or language runtimes, may be provided by

higher-level services; the SFA aims to support the deployment and configuration of such services.

• Allow PIs to identify the set of researchers at their organization that be permitted to utilize the facility.

To this end, the SFA defines three principals:

- A *management authority* (MA) is responsible for some subset of substrate components: providing operational stability for those components, ensuring the components behave according to acceptable use policies, and executing the resource allocation wishes of the component owner.
- A *slice authority* (SA) is responsible for the behavior of a set of slices, vouching for the researchers running experiments in each slice and taking appropriate action should the slice misbehave.
- A *user* is a person playing one or more roles in a facility a researcher that wishes to run an experiment or service in a slice, an operator that manages some part of the substrate, a PI at an institution that conducts research on the facility, or an owner that contributes resources to a facility.

Note that we expect there to be *end-users* (or *clients*) of the services deployed in slices, but this report offers no guidance on how these individuals interact with the system, as this is a slice-specific concern.

3 Abstractions

The SFA defines two key abstractions: *components* and *slices*.

3.1 Components

Components are the primary building block of the architecture. For example, a component might correspond to an edge computer, a customizable router, or a programmable access point.

A component encapsulates a collection of *resources*, including physical resources (e.g., CPU, memory, disk, bandwidth) logical resources (e.g., file descriptors, port numbers), and synthetic resources (e.g., packet forwarding fast paths). These resources can be contained in a single physical device or distributed across a set of devices, depending on the nature of the component. A given resource can belong to at most one component.

Each component is controlled via a *component manager* (CM), which exports a well-defined, remotely accessible interface. The component manager defines the operations available to user-level services to manage the allocation of component resources to different users and their experiments. Typically, a component's CM runs on the component itself, although components that are unable to host a CM can be controlled by a remote *proxy CM*.

A management authority (representing the wishes of the owner) establishes policies about how the component's resources are assigned to users.

It must be possible to multiplex (slice) component resources among multiple users. This can be done by a combination of virtualizing the component (where each user acquires a virtual copy of the component's resources), or by partitioning the component into distinct resource sets (where each user acquires a physical partition of the component's resources). In both cases, we say the user is granted a *sliver* of the component. Each component must include hardware or software mechanisms that isolate slivers from each other, making it appropriate to view a sliver as a "resource container."

A sliver that includes resources capable of loading and executing user-provided programs can also be viewed as supporting an *execution environment*. Slivers that support such execution environments are said to be *active slivers*. Other (non-active) slivers might correspond to communication resources; e.g., a tunnel, VLAN, circuit, or light-path.

Sometimes it is convenient to represent a collection of components as a single *aggregate*. For example, one might treat all the nodes and links in backbone network as an aggregate. Such an aggregate can be accessed via an *aggregate manager* (AM), which likely exports the same interface as an individual component.

3.2 Slices

From a researcher's perspective, a *slice* is a substrate-wide network of computing and communication resources capable of running an experiment or a wide-area network service. From an operator's perspective, slices are the primary abstraction for accounting and accountability – resources are acquired and consumed by slices, and external program behavior is traceable to a slice, respectively.

A slice is defined by a set of slivers spanning a set of network components, plus an associated set of users that are allowed to access those slivers for the purpose of running an experiment on the substrate. That is, a slice has a name, which is bound to a set of users associated with the slice and a (possibly empty) set of slivers.

There are three unique stages in the lifetime of a slice, each corresponding to an action (operation) that can be performed on a slice:

- **Register**: the slice exists in name only and is bound to a set of users;
- Instantiate: the slice is instantiated on a set of components and resources assigned to it;
- **Boot**: the slice is activated (booted), at which point it runs code on behalf of a user.

A slice has to be registered and bound to a set of users before it can be instantiated, and it must be instantiated before being it can run code or be accessed by a user.

Slices are registered in the context of a *slice authority* – a principal that takes responsibility for the behavior of the slice. A slice is registered only once, but the set of users bound to it can change over time. A slice registration has a finite lifetime; the responsible slice authority must refresh this registration periodically.

Instantiating a slice effectively configures the slice on a set of components; this step can be repeated multiple times. In fact, instantiating often involves two sub-steps: a slice is first

instantiated on a set of components with only best-effort resources assigned to it, and later provisioned with additional (perhaps guaranteed) resources, for example, for the duration of a single experiment.

An experiment or service then ``runs in'' a slice. Multiple experiments can be run in a single slice. For each run, the experiment may change parameters but leave the slice configuration (instantiation) unchanged, or it may change either the set of components or the resources assigned on those components, or both. How rapidly a slice can be reconfigured to support a new experiment depends on the implementation of the instantiation and provisioning operations.

4 Names & Identifiers

The SFA defines *global identifiers* (GID) for the set of objects that make up the federated system. GIDs form the basis for a correct and secure system, such that an entity that possesses a GID is able to confirm that the GID was issued in accordance with the SFA and has not been forged, and to authenticate that the object claiming to correspond to the GID is the one to which the GID was actually issued.

Specifically, a GID is a certificate that binds together three pieces of information:

GID = (PublicKey UUID, Lifetime)

The object identified by the GID holds the private key corresponding to the PublicKey in the GID, thereby forming the basis for authentication. The UUID is a Universally Unique Identifier [X667] for the object. An object's UUID is immutable (it stays the same if the PublicKey changes) and absolute (identifies the same object throughout the entire system). The Lifetime says how long the GID is valid; GIDs need to be "refreshed" periodically. This authority is identified by its own GID, hence, any entity may verify a GID via cryptographic keys that lead back, possibly in a chain, to a well-known root or roots.

When necessary for clarity, we distinguish between the *plain* GID denoting an object (the 3-tuple given above), the *signed* GID (the above 3-tuple plus a signature generated by a responsible authority), and the *bundled* GID (the set of signed GIDs, sufficient to verify the GID back to a trusted root authority). Note that the signed GID is, in fact, a certificate.

This design reflects three engineering decisions. First, one could use the PublicKey rather than the UUID to uniquely identify each object, but this would imply that the unique key for each object change whenever the key changes (e.g., if the corresponding private key is ever compromised). The expectation is that the UUID is an immutable object identifier. Second, it is possible for an authority to forge the UUID it assigns to an object. The UUID can include one or more sub-strings (i.e., prefixes) that uniquely identify the authorities that signed the certificate – making it possible to verify that the UUID has not been forged – but ultimately one has to recognize when a given authority cannot be trusted to produce valid UUIDs. Third, multiple authorities can sign (accept responsibility for) the same GID, in which case the GID would be bound to more than one name (as described next).

4.1 Registries

A *registry* maps *human-readable names* (HRN) to GIDs, as well as to other domain-specific information about the corresponding object, such as the URI at which the object's manager can be reached, an IP or hardware address for the machine on which the object is implemented, the name and postal address of the organization that hosts the object, and so on.

An HRN for an object identifies the sequence of authorities that are responsible for (have vouched for) the object. While the SFA allows for an arbitrary organization of registries, for simplicity of exposition, this document focuses on a hierarchical name space corresponding to a hierarchy of authorities that have delegated the right to create and name component and slice objects. This hierarchy assumes a top-level naming authority trusted by all entities, resulting in names of the form:

top-level_authority.sub_authority.sub_authority.name

For example, "geni" and "planetlab" might be top-level authorities;¹ it is possible that other similar authorities might federate in accordance with the SFA. This is not to imply that all federation is strictly among top-level authorities, since even in the context of a single top-level authority, we allow for multiple autonomous MAs that agree to federate their resources.

The registry maintains information about a hierarchy of *management authorities*, along with the set of components for which the MAs are responsible. It binds a human-readable name for components and MAs to a GID, along with a record of information that includes the URI at which the component's manager can be accessed, other attributes that might commonly be associated with a component (e.g., hardware addresses, IP addresses, DNS names), and contact information for the users (owners and operators) responsible for those components. For example,

geni.us.backbone.nyc

might name a component at the NYC PoP of GENI's US backbone. In this case, the geni.us.backbone management authority is responsible for the operational stability of the set of components in the backbone network.

The registry also maintains information about a hierarchy of *slice authorities*, along with the set of slices for which the SAs have taken responsibility. It binds a human-readable name for slices and SAs to a GID, along with a record of information that includes contact information for the set of users (PIs and researchers) responsible for those slices. For example,

planetlab.eu.inria.dali

might name a slice created by the PlanetLab slice authority, which has delegated to the EU, and then to INRIA, the right to approve slices for individual projects (experiments), such as Dali. PlanetLab defines a set of expectations for all slices it approves, and directly or indirectly vets the users assigned to those slices.

¹ The GENI literature refers to a Clearinghouse, which can be viewed as "trust anchor." A toplevel authority (e.g., PlanetLab) is an example of such a trust anchor.

Note that both the GENI and PlanetLab management authorities are expected to maintain an operational set of components capable of hosting experiments, and their respective slice authorities are expected to support slice creation on behalf of network and distributed systems researchers. Because it is possible that other related facilities will federate with GENI and PlanetLab, and there will be other uses of the greater federated system, we allow for the possibility that other top-level slice authorities may support other policies and purposes. For example, there could exist a top-level slice authority that permits slices running for-profit services.

More generally, this document's focus on a global hierarchy should not be taken to imply that all authorities are known to a handful of globally trusted roots. For example, a consortium of organizations might agree to create (and subsequently trust) a collection of sub-authorities, slices, and users without being known globally; e.g.,

our_private_consortium.my_organization.some_slice

There could even be stand-alone authorities that, if someone was willing to trust them, could participate in an SFA-based facility.

Note that human-readable names are useful because they are easy for humans to remember and state, which makes them particularly important in crafting policy statements. For example, an owner might specify a policy that says a component is willing to allocate up to X% of its capacity to slices belonging to the planetlab.eu.inria authority, but no more than Y% of its capacity to the specific slice geni.bbn.p2p.

Finally, note that a registry may be distributed, where a server that implements one portion of the hierarchy includes a pointer (URI) to a server that implements a sub-tree of the hierarchy. When necessary for clarity, we distinguish between the *global registry* (the entire collection of registry information), an *authority registry* (one level of the global registry corresponding to the information maintained by a single slice or management authority), and a *registry server* (a remotely accessible server process that implements some sub-tree of the global registry, including one or more authority registries).

5 Data Types

The SFA defines four key data types in addition to GIDs. This section defines these data types at an abstract level. A candidate set of concrete representations is defined elsewhere. This section also identifies potentially useful library routines that can be used to manipulate these data types, but these routines are also defined elsewhere.

5.1 RSpec

A *resource specification* (RSpec) describes a component in terms of the resources it possesses and constraints and dependencies on the allocation of those resources. The exact form of an RSpec is still being defined elsewhere, but in addition to information about component resources, each RSpec includes the following two fields:

(StartTime, Duration)

indicating the period of time for which the requested resources are desired (or granted resources are available). By default, StartTime=Now and Duration=Indefinite.

Note: An RSpec might also include a "feedback URI" that the component uses to notify the slice when an allocation is about to change underneath it.

5.2 Registry Record

A registry records facts about the objects in the system (e.g., components and slices), and the principals (e.g., users, MAs and SAs) that use and authorize them. Registry records are defined to be of the following form:

Record = (HRN, GID, Type, Info)

Where HRN and GID are as defined in Section 4,

Type = SA | MA | Component | Slice | User

and

Info = (PI[], Organization), if Type = SA Info = (Owner[], Operator[], Organization), if Type = MA Info = (URI, LatLong, IP, DNS), if Type = Component Info = (URI, Researcher[]), if Type = Slice Info = (PostalAddr, Phone, Email, SliverKeys[]), if Type = User

When present, the URI field references an object manager that exports one or more of the standard SFA interfaces. For example, a component record might point to a Component Manager that implements the Slice and Management interfaces defined in 6.2 and 6.3, respectively, while a slice record might point to an agent that assists users in creating and controlling their slices, although users are allowed to implement this functionality without the assistance of some external agent. (We call this agent a *slice manger* in the example PlanetLab implementation presented in Section 8.)

The SA, MA, and Slice record types include references to (GID for) one or more User records. These are denoted PI, Owner, Operator, and Researcher, respectively. In effect, these labels signify the role the user(s) affiliated with that entity plays. The role a user plays directly influences the credentials they are granted, as described later in this document.

The SliverKey field in a User record stores the keys (and other authentication tokens) needed to access slivers created on behalf of the corresponding user. Different types of components will support different access methods for slivers they host (e.g., **ssh**), with the related keys recorded here. Users upload their public keys into their record, and components access these records to learn the public key to associate with each user that needs to access the slices it hosts.

Note that we expect the information available in a registry to be relatively static. To learn more detailed and dynamic information about a component, for example, one needs to call the component directly using the URI for the Component Manager identified by the registry. The

interface exported by a CM includes operations for leaning the resources available on that component.

Also note that a registry may contain multiple records with the same HRN, each of a different type. For example, planetlab.princeton might name a slice authority (have an SA record), a management authority (have an MA record), and a component aggregate (have a Component record). Each of these different cases would correspond to a distinct object, and hence, have a unique GID. (In practice, however, each GID could potentially share the same public key.)

Finally, we expect additional record types will be added to the registry over time. For example, the registry might record information about various user-level services, some of which may run in a slice (e.g., a software distribution service itself runs in a slice of the network substrate) and some of which run on a service outside the substrate (e.g., a slice manager that exports a GUI for specifying and instantiating slices.) Such services will then be treated as first-class objects in system, complete with their own GID.

5.3 Ticket

A component signs an RSpec to produce a *ticket*, indicating a promise by the component to bind resources to the ticket-holder at some point in time. Such tickets are "issued" by a component, and later "redeemed" to acquire resources on the component. Tickets may also be "split," effectively passing resources from one principal to another.

The SFA defines the tickets to includes the following information:

Ticket = (RSpec, GID, SeqNum)

where **RSpec** describes the resources for which rights are being granted by the component; GID identifies the slice or slice authority to which rights to allocate the resources are being granted; and the **SeqNum** ensures that the ticket is unique. This information is signed by the component that issues the ticket.

5.4 Credentials

A credential carries the rights issued to a particular principal. For example, a user might be granted credentials that allow it to instantiate a slice in a set of willing components for the period of time during which the slice is said to be live. A credential is given by the 6-tuple:

```
Credential = (CallerGID, ObjectGID, ObjectHRN, Expires, Privileges, Delegate)
```

where CallerGID identifies the principal to which the credential has been issued; ObjectGID and ObjectHRN identify the object for which the credential applies; Expires says how long the credential is valid; Privileges identifies the class of operations the holder is allowed to invoke; and Delegate indicates whether the holder is permitted to delegate the credential to another principal.

A credential is signed by the responsible authority, and similarly re-signed when delegated. Although not defined in this document, we assume a library routine that a user calls to delegate a credential to another principal. This routine must allow the holder of a credential to delegate a subset of the privileges it holds, as well as clear the **Delegate** field so that the credential cannot be re-delegated. Each privilege implies the right to invoke a certain set of operations on one or more of the SFA interfaces. Privileges include:

Privilege	Interface	Operations
authority	Registry	all
refresh	Registry	Remove, Update
resolve	Registry	Resolve, List, GetCredential
pi	Slice	all
instantiate	Slice	GetTicket, InstantiateSlice, DeleteSlice, UpdateSlice
bind	Slice	GetTicket, LoanResources
control	Slice	UpdateSlice, StopSlice, StartSlice, DeleteSlice
info	Slice	ListSlices, ListComponentResources, GetSliceResources, GetSliceBySignature
operator	Management	all

Section 7 defines the policy for generating credentials, given the information contained in the relative registry record.

6 Interfaces

The following describes, in high-level terms, the interfaces provided by the core set of SFA objects. A candidate set of concrete interfaces is defined elsewhere.

Not included in the following description is a definition of the secure remote invocation mechanism that allows the caller to invoke one of the operations defined below on a specified object manager. Such a mechanism allows the caller to identify the callee with a URI, and then facilitates both sides using their respective GIDs to authenticate the other. We expect the architecture to accommodate multiple such invocation mechanisms.

6.1 Registry Interface

The registry interface supports the following five operations:

Register(Credential, Record) Remove(Credential, Record)

Update(Credential, Record) Record = Resolve(Credential, HRN, Type) Record[] = List(Credential, Type) Credential = GetCredential(Credential, HRN, Type)

The first two operations are used to register and un-register objects and principals, while the third operation is used to update information about an entry. Each record includes live-ness information (the Lifetime field contained in the GID), which must be periodically refreshed (using Update) or the record is automatically removed. The fourth operation is used to learn the information bound to a given HRN and the fifth operation is used to retrieve information about the set of objects managed by a given authority.

All operations are interpreted relative to a **Credential** that specifies the context (authority) in which the operation is applied. For example, invoking List with a **Credential** that specifies planetlab.princeton and Type=Slice returns all slices registered by the Princeton slice authority.

The final operation allows a principal to retrieve credentials corresponding to the named object. For example, a user might invoke GetCredential, giving his or her user credentials as the first argument, to retrieve the credentials associated with the named slice. The Type argument is used to differentiate among multiple records with the same name, so for Type=Slice, the return value is a "slice credential" that can subsequently be passed to the operations defined in the next section. Similarly, a call to GetCredential with Type=SA returns a "registry credential" that can subsequently be longing to the named authority.

Users typically bootstrap their "registry credentials" through an out-of-band process. For example, a researcher and a PI might jointly construct a new GID for the researcher (typically the researcher provides the public key and the PI provides the UUID and sets the lifetime for the GID), the researcher passes the contact information needed to complete the registry record to the PI, and the PI registers the newly constructed record (including the new user's GID) in the authority registry for which it has the necessary "registry credentials." We assume the researcher then constructs a "bootstrap credential" (using its new GID as both the CallerGID and ObjectGID) and calls GetCredential to retrieve the "registry credential," which it then uses for subsequent registry calls. Alternatively, a user that already has a GID, perhaps issued by some other authority, may pass this signed GID to the PI out-of-band, and the PI is free to continue the registration process using this GID if it trusts the original signing authority.

Most of the calls defined in the next two sections take a credential as an argument. This credential, coupled with the exchange of GIDs assumed by the underlying invocation mechanism, is sufficient for the callee to determine if the caller is allowed to invoke the specified operation. Notice, however, that the validity of the credential is subject to the accuracy of the GID's Lifetime field; that is, an authority can explicitly delete a GID (and associated registry record) after issuing the credential, but before its lifetime expires. A conservative callee is free to call the registry and confirm that the GID is still valid (has not been deleted). This check is functionally equivalent to checking a revocation list. The SFA does not define a distribution mechanism for such revocations, but a third party service could poll registries for records that have been explicitly deleted before the GID's Lifetime has expired, implementing such a distributed revocation list.

6.2 Slice Interface

Once a slice has been registered with a trusted slice authority, any user bound to the slice can retrieve a credential giving it the right to invoke the following operations on a component to instantiate and provision the slice. Note that a single component is able to create only local slivers, meaning that the following operations must be invoked on each component that the slice is expected to span, perhaps indirectly through a proxy or aggregate acting on behalf of a set of components. Thus, individual components, aggregates representing sets of components, aggregates of aggregates, and proxies for components all support the slice interface.

6.2.1 Instantiating a Slice

A combination of four operations are used to instantiate (embed) a slice:

Ticket = GetTicket(Credential, RSpec) RedeemTicket(Ticket) ReleaseTicket(Ticket) InstantiateSlice(Credential, RSpec)

A user invokes the first operation on a component to acquire rights to component resources. The returned ticket effectively binds the slice to the right to allocate on that component the requested resources. Whether or not the call succeeds depends on the local resources available on the component, and the resource allocation policy implemented by the component (on behalf of the component owner). The **Credential** parameter identifies the slice or slice authority requesting the resources, and indicates the period of time for which the slice's registration is valid; the component likely limits the returned ticket's duration accordingly. The **Credential** must include the instantiate or bind privilege.

Once a principal possesses a ticket, it can create a sliver on the component and bind new resources to an existing sliver by invoking the **RedeemTicket** operation. Creating a new sliver requires the instantiate privilege and augmenting an existing sliver with additional resources requires the bind privilege. The **ReleaseTicket** call undoes a ticket allocation.

Alternatively, a caller can embed a slice with a single InstantiateSlice call. This call is essentially equivalent to back-to-back GetTicket/RedeemTicket calls.

Note that **RedeemTicket** and **SplitTicket** (next section) are the only operations that do not take a **Credential** as an argument. Instead, both take a **Ticket**, which effectively plays the role of a credential in the sense that it says what set of resources the corresponding principal has the right to allocate or bind. A principal must have the instantiate or bind privilege to call GetTicket, but once a ticket exists, the principal to whom the resources are bound may call **SplitTicket**.

6.2.2 Provisioning a Slice

Three operations are used to manipulate the resources bound to a slice:

```
NewTicket = SplitTicket(Ticket, GID, RSpec)
LoanResources(Credential, GID, RSpec)
```

UpdateSlice(Credential, RSpec)

An entity that holds a ticket uses the first operation to split off a portion of the corresponding resources, effectively creating a new ticket. The GID parameter specifies the slice to which the ticket's resources are to be bound. Note that splitting a ticket requires calling the entity that originally issued the ticket, independent of how many times the ticket has previously been split. (In contrast, a credential can be delegated locally, without contacting the issuer of the credential.) This new ticket can be redeemed using the **RedeemTicket** operation (described above); resulting in either a new slice being instantiated on the component or additional resources being bound to an existing slice.

A slice uses the second operation to loan some of its current resources to the specified slice. A slice can learn its allocation on the component using the GetSliceResources operation (described below). Loaned resources are transferred from one slice to another without being encapsulated in a ticket.

A user invokes the third operation to request that additional resources – as specified in the RSpec – be allocated to the slice. Note that UpdateSlice and InstantiateSlice can be viewed as alternative name for the same operation: the former creates the slice if it does not already exist, while the latter updates the slice if it already exists.

6.2.3 Controlling a Slice

Component managers support four control operations:

StopSlice(Credential) StartSlice(Credential) ResetSlice(Credential) DeleteSlice(Credential)

where the **Credential** parameter passed to all four operations identifies the slice being controlled. The first two operations stop and start the execution of an existing slice. The slice retains any acquired resources on the component, although a component that uses workconserving schedulers is free to utilize those resources for the duration of the suspension. The slice should <u>not</u> expect the threads running in the slice to resume at the point the slice was suspended, as the implementation of **StopSlice** is free to kill all running threads, in which case, **StartSlice** effectively reboots the slice. However, the slice's on-disk state should remain unaffected by the operations. The third operation resets a slice to its initial state. This includes clearing any on-disk state associated with the slice. Thus, **ResetSlice** is effectively equivalent to deleting and re-creating the slice on the component, but without freeing the slice's resources. The fourth operation removes the slice from the component and releases all of its resources.

Note: Does a freshly instantiated slice/sliver start in the suspended state (and hence, one must invoke the **StartSlice** operation to "boot" it), or is each active sliver in a slice automatically booted when it is instantiated?

Note that these operations might be invoked by a user responsible for the slice (e.g., a researcher associated with the slice with the slice or the PI that vouched for the slice), or by a user responsible for the component (e.g., an operator affiliated with the MA). In the latter case,

the operator might not know that the slice exists on the component, but is terminating or suspending the slice on all components it manages. This permits an operator to control a slice on all of the components it manages without the cooperation of a slice manager that knows all the components on which the slice has been embedded.

6.2.4 Slice Information

Components support three informational operations:

```
SlicesNames[] = ListSlices(Credential)
RSpec = ListComponentResources(Credential)
RSpec = GetSliceResources(Credential)
```

They are used to learn the HRNs for the set of slices instantiated on that component, the resources available on the component, and the set of resources bound to a particular slice, respectively. All three calls require a **Credential**, but for ListSlices and ListComponentResources, it is reasonable for components to return the requested information to any caller with a legitimate GID.

In practice, the ListComponentResources and GetSliceResources operations, in conjunction with GetTicket, can be used by a slice (or a slice manager running on its behalf) to (a) learn what resources are available on a given component, (b) request a collection of resources be allocated to the slice on that component, and (c) determine precisely what resources the component assigned to the slice. This sequence can be repeated to incremental acquire the desired resources.

Note that when ListComponentResources is invoked on an aggregate, the caller is able to learn the set of components available within that aggregate. This information is likely to be both more detailed and more dynamic than the component information available in a registry.

A fourth operation

SliceName = GetSliceBySignature(Credential, Signature)

where

```
Signature = (StartTime, EndTime, Protocol, SrcPort, SrcIP, DstPort, DstIP)
```

is used to learn the HRN for the slice that sent a particular packet onto the Internet. It is meaningful only on a component that is able to forward packets to/from the legacy Internet.

6.3 Component Management Interface

A component management interface is used to boot and configure components, bringing them into a state that they can support the slice interface. The interface is also used to bring the component into a safe state should the component be compromised. Both individual components and aggregates representing a set of components can be expected to support the management interface.

The management interface includes three operations:

SetBootState(Credential, State) State = GetBootState(Credential) Reboot(Credential)

The first operation is used to set the boot state of a component to one of the following four values: debug (component fails to boot, but should keep trying), failure (component is experiencing hardware failure, and so is taken offline until a human intervenes), safe (component available only for operator diagnostics), or production (component available for hosting slices). The second operation is used to learn a component's boot state and the third operation forces the component to reboot into the current boot state.

Note that we expect a given component (or aggregate) to support a much richer set of management-related (O&M) operations, effectively extending the required operations listed here. The management interface defines only the minimal set of operations **all** components (including aggregates and proxies) must support.

7 Authorization and Access Control

This section outlines the origins and flow of trust throughout an SFA-based system. This includes the expected policies for granting the privileges defined in Section 5.4. In other words, we expect the GetCredential operation to return credentials that adhere to this policy.

All rights regarding slices originate with slice authorities. SAs approve of (take responsibility for) slices and the users associated with them. Each SA implicitly has the **authority** privilege for the registry records corresponding to the set of users and slices for which it is responsible. SAs typically grant the **authority** privilege to the PI associated with the authority.

All rights regarding component resources originate with management authorities. MAs define the resource allocation policies for the components they manage and approve of all users that operate those components. Each MA implicitly has the **authority** privilege for the registry records corresponding to the set of users and components for which it is responsible. MAs typically grant the **authority** privilege to the owners and operators associated with the authority.

Users, components, and authorities are granted the **refresh** privilege for the registry record that contains information about them; users also have this privilege for the slices they are affiliated with. All users and authorities are granted the **resolve** privilege for all records in the registry. All users and authorities are granted the info privilege for all slices in the system.

The users (PIs) associated with an SA are granted the pi privilege for all slices registered with that SA, as well as for all slices registered by any sub-authority rooted at that authority. This privilege <u>cannot</u> be delegated.

All users (researchers) associated with a slice are granted the instantiate, bind, and control privileges for that slice. We call these out as three separate privileges so that users can delegate useful subsets of the operations defined by the slice interface to third party services (e.g., the right to control an existing slice). These users will likely disable delegation before passing the credential to such a third party service. All users (researchers) are granted the info privilege relative to all slices, and all components hosting slices.

Users (operators) associated with an MA are granted the **operator** privilege for all components managed by that MA, but <u>not</u> for components managed by sub-authorities rooted at that MA. (Such rights must be explicitly delegated.) They are also granted the **pi** privilege on all components they manage, across all slices hosted on those components. This latter right allows an operator to shut down or suspend any misbehaving slice that its components host.

Each component implements a resource allocation policy that determines how many resources, if any, to grant each slice. A user that is granted the instantiate or bind privileges for a given slice is viewed as having the right to ask for resources from the component – the credential essentially confirms that some slice authority vouches for the slice – but it is up to the component to decide if it is willing to host the slice, and if so, how many resources to grant it.

8 PlanetLab Implementation

PlanetLab supports a prototype implementation of the abstractions and interfaces defined in this document. This section outlines a PlanetLab-centric "projection" of the slice-based facility architecture.

PlanetLab Central (PLC) bundles together an aggregate and a registry server. Individual PlanetLab nodes correspond to components. Both the PLC aggregate and each node component export the slice interface.²

The PlanetLab Consortium serves as a top-level slice and management authority. Subauthorities correspond to member institutions, as well as federated partners. For example, planetlab.princeton.codeen is the human-readable name for the CoDeeN slice from Princeton, planetlab.vini.nyc.node1 is the HRN for a component in the VINI backbone, and planetlab.eu.inria is the HRN of a slice authority within the PlanetLab Europe sub-authority.

8.1 Engineering Decisions

As a working system, PlanetLab has made certain engineering decisions. This section outlines these decisions and their implications. We identify three key design decisions.

- PlanetLab maintains all authoritative state at PLC. Individual nodes maintain only cached state that must be updated should the node fail and subsequently reboot. This means, for example, that any **RedeemTicket** or **LoanResources** operations invoked on a node must be re-invoked whenever the node reboots. Note that each node does have persistent storage that records certain information for the slices it hosts (e.g., the fact that the slice exists and is mapped to a particular virtual machine), but this state may become out-of-date during the time a node is down.
- Nodes implicitly delegate control over their resources to PLC (the aggregate), which is responsible for implementing PlanetLab's resource allocation policy. As a consequence, the GetTicket, InstantiateSlice, and UpdateSlice operations succeed on PLC, but fail when

² The GENI literature refers to a Clearinghouse, which can be viewed as a bundle of related software packages – e.g., an aggregate manager and registry server – and a "trust anchor." PLC can be viewed as an example GENI Clearinghouse on both counts.

invoked on individual nodes. Technically, these per-node invocations are return a "no available resources" message in response to requests to allocate resources since they have relinquished control over their resources to PLC. Individual nodes do, however, support the **RedeemTicket** and **LoanResources** operations, so it is possible to get a ticket from PLC and then redeem it on individual nodes. Both PLC and individual nodes support all other operations defined by the slice interface.

• Tickets are idempotent. This means no matter how many times one redeems a ticket granting a slice 1Mbps of link bandwidth, for example, the slice is granted only 1Mbps of link bandwidth. In other words, tickets specify absolute resource capacity, rather than relative or incremental capacity. On the other hand, the LoanResources operation does increment a slice's resource allocation by the amount given in the RSpec.

PlanetLab's current resource allocation policy is fairly simple. Most slices are granted "best effort" resources by default. The policy recognizes only select slices as qualifying for guaranteed resources. One of these corresponds to the Sirius Reservation Service, which subsequently uses the LoanResources operation to grant other slices link and CPU guarantees for one-hour time slots.

PlanetLab supports an extensive O&M interface that goes well beyond anything defined in this document. This is a private interface known only to PlanetLab operators. One can view the management interface defined in Section 6.3 as a small subset of this PlanetLab-specific O&M interface that is common to all components participating in a federated slice-based facility.

8.2 Usage Scenarios

This section walks through a sequence of usage scenarios showing how PlanetLab might evolve to take advantage of the SFA to support both federation and third-party user services. Throughout this section, we use the notation outlined in Figure 8.1.

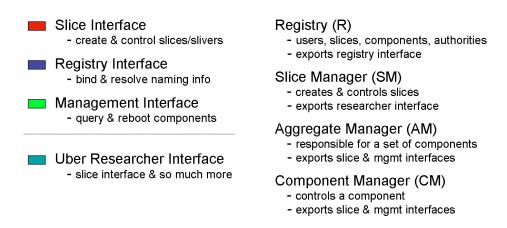


Figure 8.1: Notation used throughout this section, including both interfaces and managers.

Note we introduce two new constructs not defined elsewhere in this document. First, the *uber researcher interface* provides a high-level interface (possibly GUI-based) that researchers interact with to set up, control, and tear down their slices. This interface is not one of the standard SFA-defined interfaces, although it likely extends the slice interface. For example, it might allow users to manipulate graphical representations of their slices, it might iteratively discover and

acquire resources, and it might help users steer the experiments running in those slices. Second, a *slice manager* is a module that manages slices on behalf of users. We assume it exports the uber researcher interface, and that it is the agent in the system that keeps track of where a given slice has been instantiated. It is not essential that either of these constructs exist. For example, users might manage their own slices by running a tool on their desktop that directly invokes operations on the slice interface exported by various aggregates and components. We believe, however, that one or more slice management services, each exporting an interface tailored to a particular user community, is likely to emerge. We represent this set with the SM module and uber researcher interface throughout this section.

Note that with the exception of the first scenario (vanilla PlanetLab), this section outlines the planned evolution of PlanetLab, not the state of affairs today. The subsequent scenarios (except for the one illustrated in Figure 8.4) correspond to configurations currently supported in PlanetLab, but using PlanetLab-specific interfaces rather than the SFA interfaces defined in this document.

8.2.1 Vanilla PlanetLab

The first scenario, depicted in Figure 8.2, corresponds to a simple deployment of PlanetLab, in which a trivial slice manager (SM), an aggregate manager (AM), and a registry (R) are all bundled in PLC, with each node running a component manager (CM). In all the examples presented throughout this section, we focus on the slice-related records in the registry. Component-related records are also recorded in the registry, but we do not illustrate how these records are used in the following discussion. (Currently, PLC manipulates these records on behalf the constituent components, with PLC and the components communicating using a private interface.)

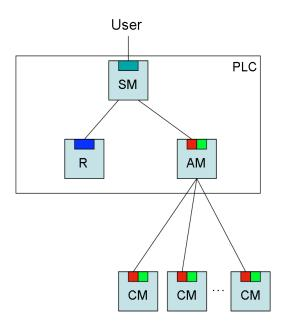


Figure 8.2: Vanilla PlanetLab, with bundled slice manager, registry, and aggregate manager.

In this example, users interact with the slice manager (using either a GUI or a programmatic interface) to create and control their slices. The slice manager contacts the registry to retrieve the

necessary credentials, and then invokes the slice interface on the aggregate to create and control the slice. As is the common case in PlanetLab, the aggregate (rather than end users) interacts with the individual nodes. Note that the current implementation of PLC uses a private interface to interact with the individual components (although the components also export the slice interface to other clients).

8.2.2 Alternative Slice Manager

We can augment the simple scenario by allowing users to interact with alternative slice managers; in the example shown in Figure 8.3, one provided by Emulab. In general, users may employ any number of different slice managers, not just the simple one provided by PLC.

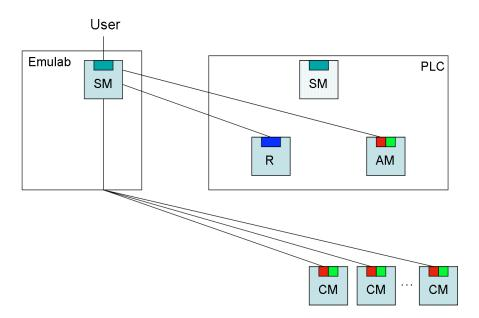


Figure 8.3: PlanetLab nodes accessed from an alternative slice manager.

In this scenario, the Emulab slice manager contacts the Planetlab registry to retrieve the necessary credentials. It then contacts the PlanetLab aggregate manager to retrieve a ticket for each slice it wants to instantiate. The Emulab slice manager then directly contacts the PlanetLab nodes to redeem these tickets, and later, to control the slices on those nodes. Because each node only caches slice-related state, the Emulab slice manager is responsible for ensuring that the slices it instantiates persist across node failures.

8.2.3 Common Registry

In another possible interaction between Emulab and PlanetLab, the Emulab slice manager may choose to trust users registered with PlanetLab – retrieving their credentials from the PlanetLab registry – but otherwise instantiate the slice purely on Emulab nodes. This allows Emulab to create experiments for PlanetLab users without requiring those users to separately registering with Emulab. This scenario is illustrated in Figure 8.4.

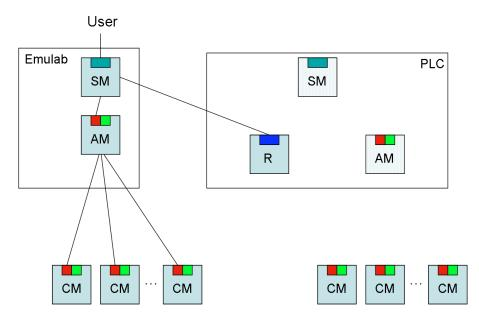


Figure 8.4: Another testbed (Emulab) taking advantage of users and slices registered in the PlanetLab registry.

8.2.4 Multiple Aggregates

The scenario depicted in Figure 8.5 spans multiple aggregates – PlanetLab and VINI – each responsible for its own set of components. That is, VINI and PlanetLab are distinct management authorities, each responsible for a distinct aggregate of components. In this case, VINI does not operate its own registry or slice manager, and PlanetLab's slice manger presents users with a unified view of all the components available on both systems, hiding the fact that its global view spans multiple aggregates.

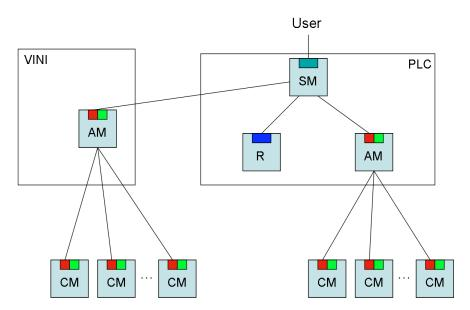


Figure 8.5: VINI and PlanetLab represent independent aggregates (and corresponding management authorities), unified by a single slice manager.

To create a slice, the PlanetLab SM would need to contact both available aggregate managers to learn about the available components. It would then present these components to the user in an SM-specific way. Once the user selects the set of components to be included in his or her slice, the SM would call the SR to retrieve the necessary credentials, and then invoke the InstantiateSlice operation on the respective aggregates to create the cross-aggregate slice.

8.2.5 Full Federation

Our final scenario, shown in Figure 8.6, involves symmetric federation between two autonomous aggregates, one representing PlanetLab Europe (PLE) and the other representing the rest of PlanetLab (PLC). Both systems support their own slice manager, registry servers, aggregate manager, and set of components. As in the previous scenario, users interact with their "local" SM, which creates and manages slices spanning both aggregates.

Although not explicitly depicted in the figure, the PLC registry points to the PLE registry. That is, registry records for the top-level PlanetLab authority, including the record for the EU subauthority, are maintained in the PLC registry, while records associated with the EU subauthority are maintained in the PLE registry server.

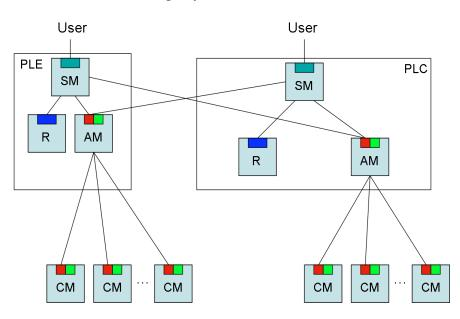


Figure 8.6: Peer testbeds (PLC and PLE) federate their aggregates.